

**Observation of the baryonic decay  $\bar{B}^0 \rightarrow \Lambda_c^+ \bar{p} K^- K^+$** 

J. P. Lees,<sup>1</sup> V. Poireau,<sup>1</sup> V. Tisserand,<sup>1</sup> E. Grauges,<sup>2</sup> A. Palano,<sup>3a,3b</sup> G. Eigen,<sup>4</sup> B. Stugu,<sup>4</sup> D. N. Brown,<sup>5</sup> L. T. Kerth,<sup>5</sup> Yu. G. Kolomensky,<sup>5</sup> M. J. Lee,<sup>5</sup> G. Lynch,<sup>5</sup> H. Koch,<sup>6</sup> T. Schroeder,<sup>6</sup> C. Hearty,<sup>7</sup> T. S. Mattison,<sup>7</sup> J. A. McKenna,<sup>7</sup> R. Y. So,<sup>7</sup> A. Khan,<sup>8</sup> V. E. Blinov,<sup>9a,9b,9c</sup> A. R. Buzykaev,<sup>9a</sup> V. P. Druzhinin,<sup>9a,9b</sup> V. B. Golubev,<sup>9a,9b</sup> E. A. Kravchenko,<sup>9a,9b</sup> A. P. Onuchin,<sup>9a,9b,9c</sup> S. I. Serednyakov,<sup>9a,9b</sup> Yu. I. Skovpen,<sup>9a,9b</sup> E. P. Solodov,<sup>9a,9b</sup> K. Yu. Todyshev,<sup>9a,9b</sup> A. J. Lankford,<sup>10</sup> M. Mandelkern,<sup>10</sup> B. Dey,<sup>11</sup> J. W. Gary,<sup>11</sup> O. Long,<sup>11</sup> C. Campagnari,<sup>12</sup> M. Franco Sevilla,<sup>12</sup> T. M. Hong,<sup>12</sup> D. Kovalskiy,<sup>12</sup> J. D. Richman,<sup>12</sup> C. A. West,<sup>12</sup> A. M. Eisner,<sup>13</sup> W. S. Lockman,<sup>13</sup> W. Panduro Vazquez,<sup>13</sup> B. A. Schumm,<sup>13</sup> A. Seiden,<sup>13</sup> D. S. Chao,<sup>14</sup> C. H. Cheng,<sup>14</sup> B. Echenard,<sup>14</sup> K. T. Flood,<sup>14</sup> D. G. Hitlin,<sup>14</sup> T. S. Miyashita,<sup>14</sup> P. Ongmongkolkul,<sup>14</sup> F. C. Porter,<sup>14</sup> R. Andreassen,<sup>15</sup> Z. Huard,<sup>15</sup> B. T. Meadows,<sup>15</sup> B. G. Pushpawela,<sup>15</sup> M. D. Sokoloff,<sup>15</sup> L. Sun,<sup>15</sup> P. C. Bloom,<sup>16</sup> W. T. Ford,<sup>16</sup> A. Gaz,<sup>16</sup> J. G. Smith,<sup>16</sup> S. R. Wagner,<sup>16</sup> R. Ayad,<sup>17,†</sup> W. H. Toki,<sup>17</sup> B. Spaan,<sup>18</sup> D. Bernard,<sup>19</sup> M. Verderi,<sup>19</sup> S. Playfer,<sup>20</sup> D. Bettoni,<sup>21a</sup> C. Bozzi,<sup>21a</sup> R. Calabrese,<sup>21a,21b</sup> G. Cibirnetto,<sup>21a,21b</sup> E. Fioravanti,<sup>21a,21b</sup> I. Garzia,<sup>21a,21b</sup> E. Luppi,<sup>21a,21b</sup> L. Piemontese,<sup>21a</sup> V. Santoro,<sup>21a</sup> A. Calcaterra,<sup>22</sup> R. de Sangro,<sup>22</sup> G. Finocchiaro,<sup>22</sup> S. Martellotti,<sup>22</sup> P. Patteri,<sup>22</sup> I. M. Peruzzi,<sup>22,‡</sup> M. Piccolo,<sup>22</sup> M. Rama,<sup>22</sup> A. Zallo,<sup>22</sup> R. Contri,<sup>23a,23b</sup> M. Lo Vetere,<sup>23a,23b</sup> M. R. Monge,<sup>23a,23b</sup> S. Passaggio,<sup>23a</sup> C. Patrignani,<sup>23a,23b</sup> E. Robutti,<sup>23a</sup> B. Bhuyan,<sup>24</sup> V. Prasad,<sup>24</sup> A. Adametz,<sup>25</sup> U. Uwer,<sup>25</sup> H. M. Lacker,<sup>26</sup> P. D. Dauncey,<sup>27</sup> U. Mallik,<sup>28</sup> C. Chen,<sup>29</sup> J. Cochran,<sup>29</sup> S. Prell,<sup>29</sup> H. Ahmed,<sup>30</sup> A. V. Gritsan,<sup>31</sup> N. Arnaud,<sup>32</sup> M. Davier,<sup>32</sup> D. Derkach,<sup>32</sup> G. Grosdidier,<sup>32</sup> F. Le Diberder,<sup>32</sup> A. M. Lutz,<sup>32</sup> B. Malaescu,<sup>32,§</sup> P. Roudeau,<sup>32</sup> A. Stocchi,<sup>32</sup> G. Wormser,<sup>32</sup> D. J. Lange,<sup>33</sup> D. M. Wright,<sup>33</sup> J. P. Coleman,<sup>34</sup> J. R. Fry,<sup>34</sup> E. Gabathuler,<sup>34</sup> D. E. Hutchcroft,<sup>34</sup> D. J. Payne,<sup>34</sup> C. Touramanis,<sup>34</sup> A. J. Bevan,<sup>35</sup> F. Di Lodovico,<sup>35</sup> R. Sacco,<sup>35</sup> G. Cowan,<sup>36</sup> J. Bougher,<sup>37</sup> D. N. Brown,<sup>37</sup> C. L. Davis,<sup>37</sup> A. G. Denig,<sup>38</sup> M. Fritsch,<sup>38</sup> W. Gradl,<sup>38</sup> K. Griessinger,<sup>38</sup> A. Hafner,<sup>38</sup> K. R. Schubert,<sup>38</sup> R. J. Barlow,<sup>39,||</sup> G. D. Lafferty,<sup>39</sup> R. Cenci,<sup>40</sup> B. Hamilton,<sup>40</sup> A. Jawahery,<sup>40</sup> D. A. Roberts,<sup>40</sup> R. Cowan,<sup>41</sup> G. Sciolla,<sup>41</sup> R. Cheaib,<sup>42</sup> P. M. Patel,<sup>42,\*</sup> S. H. Robertson,<sup>42</sup> N. Neri,<sup>43a</sup> F. Palombo,<sup>43a,43b</sup> L. Cremaldi,<sup>44</sup> R. Godang,<sup>44,¶</sup> P. Sonnek,<sup>44</sup> D. J. Summers,<sup>44</sup> M. Simard,<sup>45</sup> P. Taras,<sup>45</sup> G. De Nardo,<sup>46a,46b</sup> G. Onorato,<sup>46a,46b</sup> C. Sciacca,<sup>46a,46b</sup> M. Martinelli,<sup>47</sup> G. Raven,<sup>47</sup> C. P. Jessop,<sup>48</sup> J. M. LoSecco,<sup>48</sup> K. Honscheid,<sup>49</sup> R. Kass,<sup>49</sup> E. Feltres,<sup>50a,50b</sup> M. Margoni,<sup>50a,50b</sup> M. Morandin,<sup>50a</sup> M. Posocco,<sup>50a</sup> M. Rotondo,<sup>50a</sup> G. Simi,<sup>50a,50b</sup> F. Simonetto,<sup>50a,50b</sup> R. Stroili,<sup>50a,50b</sup> S. Akar,<sup>51</sup> E. Ben-Haim,<sup>51</sup> M. Bomben,<sup>51</sup> G. R. Bonneaud,<sup>51</sup> H. Briand,<sup>51</sup> G. Calderini,<sup>51</sup> J. Chauveau,<sup>51</sup> Ph. Leruste,<sup>51</sup> G. Marchiori,<sup>51</sup> J. Ocariz,<sup>51</sup> M. Biasini,<sup>52a,52b</sup> E. Manoni,<sup>52a</sup> S. Pacetti,<sup>52a,52b</sup> A. Rossi,<sup>52a</sup> C. Angelini,<sup>53a,53b</sup> G. Batignani,<sup>53a,53b</sup> S. Bettarini,<sup>53a,53b</sup> M. Carpinelli,<sup>53a,53b,\*\*</sup> G. Casarosa,<sup>53a,53b</sup> A. Cervelli,<sup>53a,53b</sup> M. Chrzasczcz,<sup>53a</sup> F. Forti,<sup>53a,53b</sup> M. A. Giorgi,<sup>53a,53b</sup> A. Lusiani,<sup>53a,53c</sup> B. Oberhof,<sup>53a,53b</sup> E. Paoloni,<sup>53a,53b</sup> A. Perez,<sup>53a</sup> G. Rizzo,<sup>53a,53b</sup> J. J. Walsh,<sup>53a</sup> D. Lopes Pegna,<sup>54</sup> J. Olsen,<sup>54</sup> A. J. S. Smith,<sup>54</sup> R. Faccini,<sup>55a,55b</sup> F. Ferrarotto,<sup>55a</sup> F. Ferroni,<sup>55a,55b</sup> M. Gaspero,<sup>55a,55b</sup> L. Li Gioi,<sup>55a</sup> A. Pilloni,<sup>55a,55b</sup> G. Piredda,<sup>55a</sup> C. Büniger,<sup>56</sup> S. Dittrich,<sup>56</sup> O. Grünberg,<sup>56</sup> M. Hess,<sup>56</sup> T. Leddig,<sup>56</sup> C. Voß,<sup>56</sup> R. Waldi,<sup>56</sup> T. Adye,<sup>57</sup> E. O. Olaiya,<sup>57</sup> F. F. Wilson,<sup>57</sup> S. Emery,<sup>58</sup> G. Vasseur,<sup>58</sup> F. Anulli,<sup>59,††</sup> D. Aston,<sup>59</sup> D. J. Bard,<sup>59</sup> C. Cartaro,<sup>59</sup> M. R. Convery,<sup>59</sup> J. Dorfan,<sup>59</sup> G. P. Dubois-Felsmann,<sup>59</sup> W. Dunwoodie,<sup>59</sup> M. Ebert,<sup>59</sup> R. C. Field,<sup>59</sup> B. G. Fulsom,<sup>59</sup> M. T. Graham,<sup>59</sup> C. Hast,<sup>59</sup> W. R. Innes,<sup>59</sup> P. Kim,<sup>59</sup> D. W. G. S. Leith,<sup>59</sup> P. Lewis,<sup>59</sup> D. Lindemann,<sup>59</sup> S. Luitz,<sup>59</sup> V. Luth,<sup>59</sup> H. L. Lynch,<sup>59</sup> D. B. MacFarlane,<sup>59</sup> D. R. Muller,<sup>59</sup> H. Neal,<sup>59</sup> M. Perl,<sup>59,\*</sup> T. Pulliam,<sup>59</sup> B. N. Ratcliff,<sup>59</sup> A. Roodman,<sup>59</sup> A. A. Salnikov,<sup>59</sup> R. H. Schindler,<sup>59</sup> A. Snyder,<sup>59</sup> D. Su,<sup>59</sup> M. K. Sullivan,<sup>59</sup> J. Va'ra,<sup>59</sup> W. J. Wisniewski,<sup>59</sup> H. W. Wulsin,<sup>59</sup> M. V. Purohit,<sup>60</sup> R. M. White,<sup>60,‡‡</sup> J. R. Wilson,<sup>60</sup> A. Randle-Conde,<sup>61</sup> S. J. Sekula,<sup>61</sup> M. Bellis,<sup>62</sup> P. R. Burchat,<sup>62</sup> E. M. T. Puccio,<sup>62</sup> M. S. Alam,<sup>63</sup> J. A. Ernst,<sup>63</sup> R. Gorodeisky,<sup>64</sup> N. Guttman,<sup>64</sup> D. R. Peimer,<sup>64</sup> A. Soffer,<sup>64</sup> S. M. Spanier,<sup>65</sup> J. L. Ritchie,<sup>66</sup> A. M. Ruland,<sup>66</sup> R. F. Schwitters,<sup>66</sup> B. C. Wray,<sup>66</sup> J. M. Izen,<sup>67</sup> X. C. Lou,<sup>67</sup> F. Bianchi,<sup>68a,68b</sup> F. De Mori,<sup>68a,68b</sup> A. Filippi,<sup>68a</sup> D. Gamba,<sup>68a,68b</sup> L. Lanceri,<sup>69a,69b</sup> L. Vitale,<sup>69a,69b</sup> F. Martinez-Vidal,<sup>70</sup> A. Oyanguren,<sup>70</sup> P. Villanueva-Perez,<sup>70</sup> J. Albert,<sup>71</sup> Sw. Banerjee,<sup>71</sup> A. Beaulieu,<sup>71</sup> F. U. Bernlochner,<sup>71</sup> H. H. F. Choi,<sup>71</sup> G. J. King,<sup>71</sup> R. Kowalewski,<sup>71</sup> M. J. Lewczuk,<sup>71</sup> T. Lueck,<sup>71</sup> I. M. Nugent,<sup>71</sup> J. M. Roney,<sup>71</sup> R. J. Sobie,<sup>71</sup> N. Tasneem,<sup>71</sup> T. J. Gershon,<sup>72</sup> P. F. Harrison,<sup>72</sup> T. E. Latham,<sup>72</sup> H. R. Band,<sup>73</sup> S. Dasu,<sup>73</sup> Y. Pan,<sup>73</sup> R. Prepost,<sup>73</sup> and S. L. Wu<sup>73</sup>

(BABAR Collaboration)

<sup>1</sup>Laboratoire d'Annecy-le-Vieux de Physique des Particules (LAPP), Université de Savoie, CNRS/IN2P3, F-74941 Annecy-Le-Vieux, France

<sup>2</sup>Universitat de Barcelona, Facultat de Física, Departament ECM, E-08028 Barcelona, Spain

<sup>3a</sup>INFN Sezione di Bari, I-70126 Bari, Italy

<sup>3b</sup>Dipartimento di Fisica, Università di Bari, I-70126 Bari, Italy

<sup>4</sup>University of Bergen, Institute of Physics, N-5007 Bergen, Norway

<sup>5</sup>Lawrence Berkeley National Laboratory and University of California, Berkeley, California 94720, USA

<sup>6</sup>Ruhr Universität Bochum, Institut für Experimentalphysik I, D-44780 Bochum, Germany

<sup>7</sup>University of British Columbia, Vancouver, British Columbia, Canada V6T 1Z1

<sup>8</sup>Brunel University, Uxbridge, Middlesex UB8 3PH, United Kingdom

- <sup>9a</sup>*Budker Institute of Nuclear Physics SB RAS, Novosibirsk 630090, Russia*  
<sup>9b</sup>*Novosibirsk State University, Novosibirsk 630090, Russia*  
<sup>9c</sup>*Novosibirsk State Technical University, Novosibirsk 630092, Russia*  
<sup>10</sup>*University of California at Irvine, Irvine, California 92697, USA*  
<sup>11</sup>*University of California at Riverside, Riverside, California 92521, USA*  
<sup>12</sup>*University of California at Santa Barbara, Santa Barbara, California 93106, USA*  
<sup>13</sup>*University of California at Santa Cruz, Institute for Particle Physics, Santa Cruz, California 95064, USA*  
<sup>14</sup>*California Institute of Technology, Pasadena, California 91125, USA*  
<sup>15</sup>*University of Cincinnati, Cincinnati, Ohio 45221, USA*  
<sup>16</sup>*University of Colorado, Boulder, Colorado 80309, USA*  
<sup>17</sup>*Colorado State University, Fort Collins, Colorado 80523, USA*  
<sup>18</sup>*Technische Universität Dortmund, Fakultät Physik, D-44221 Dortmund, Germany*  
<sup>19</sup>*Laboratoire Leprince-Ringuet, Ecole Polytechnique, CNRS/IN2P3, F-91128 Palaiseau, France*  
<sup>20</sup>*University of Edinburgh, Edinburgh EH9 3JZ, United Kingdom*  
<sup>21a</sup>*INFN Sezione di Ferrara, I-44122 Ferrara, Italy*  
<sup>21b</sup>*Dipartimento di Fisica e Scienze della Terra, Università di Ferrara, I-44122 Ferrara, Italy*  
<sup>22</sup>*INFN Laboratori Nazionali di Frascati, I-00044 Frascati, Italy*  
<sup>23a</sup>*INFN Sezione di Genova, I-16146 Genova, Italy*  
<sup>23b</sup>*Dipartimento di Fisica, Università di Genova, I-16146 Genova, Italy*  
<sup>24</sup>*Indian Institute of Technology Guwahati, Guwahati, Assam, 781 039, India*  
<sup>25</sup>*Universität Heidelberg, Physikalisches Institut, D-69120 Heidelberg, Germany*  
<sup>26</sup>*Humboldt-Universität zu Berlin, Institut für Physik, D-12489 Berlin, Germany*  
<sup>27</sup>*Imperial College London, London, SW7 2AZ, United Kingdom*  
<sup>28</sup>*University of Iowa, Iowa City, Iowa 52242, USA*  
<sup>29</sup>*Iowa State University, Ames, Iowa 50011-3160, USA*  
<sup>30</sup>*Physics Department, Jazan University, Jazan 22822, Saudia Arabia*  
<sup>31</sup>*Johns Hopkins University, Baltimore, Maryland 21218, USA*  
<sup>32</sup>*Laboratoire de l'Accélérateur Linéaire, IN2P3/CNRS et Université Paris-Sud 11, Centre Scientifique d'Orsay, F-91898 Orsay Cedex, France*  
<sup>33</sup>*Lawrence Livermore National Laboratory, Livermore, California 94550, USA*  
<sup>34</sup>*University of Liverpool, Liverpool L69 7ZE, United Kingdom*  
<sup>35</sup>*Queen Mary, University of London, London, E1 4NS, United Kingdom*  
<sup>36</sup>*University of London, Royal Holloway and Bedford New College, Egham, Surrey TW20 0EX, United Kingdom*  
<sup>37</sup>*University of Louisville, Louisville, Kentucky 40292, USA*  
<sup>38</sup>*Johannes Gutenberg-Universität Mainz, Institut für Kernphysik, D-55099 Mainz, Germany*  
<sup>39</sup>*University of Manchester, Manchester M13 9PL, United Kingdom*  
<sup>40</sup>*University of Maryland, College Park, Maryland 20742, USA*  
<sup>41</sup>*Massachusetts Institute of Technology, Laboratory for Nuclear Science, Cambridge, Massachusetts 02139, USA*  
<sup>42</sup>*McGill University, Montréal, Québec, Canada H3A 2T8*  
<sup>43a</sup>*INFN Sezione di Milano, I-20133 Milano, Italy*  
<sup>43b</sup>*Dipartimento di Fisica, Università di Milano, I-20133 Milano, Italy*  
<sup>44</sup>*University of Mississippi, University, Mississippi 38677, USA*  
<sup>45</sup>*Université de Montréal, Physique des Particules, Montréal, Québec, Canada H3C 3J7*  
<sup>46a</sup>*INFN Sezione di Napoli, I-80126 Napoli, Italy*  
<sup>46b</sup>*Dipartimento di Scienze Fisiche, Università di Napoli Federico II, I-80126 Napoli, Italy*  
<sup>47</sup>*NIKHEF, National Institute for Nuclear Physics and High Energy Physics, NL-1009 DB Amsterdam, Netherlands*  
<sup>48</sup>*University of Notre Dame, Notre Dame, Indiana 46556, USA*  
<sup>49</sup>*Ohio State University, Columbus, Ohio 43210, USA*  
<sup>50a</sup>*INFN Sezione di Padova, I-35131 Padova, Italy*  
<sup>50b</sup>*Dipartimento di Fisica, Università di Padova, I-35131 Padova, Italy*  
<sup>51</sup>*Laboratoire de Physique Nucléaire et de Hautes Energies, IN2P3/CNRS, Université Pierre et Marie Curie-Paris6, Université Denis Diderot-Paris7, F-75252 Paris, France*  
<sup>52a</sup>*INFN Sezione di Perugia, I-06123 Perugia, Italy*  
<sup>52b</sup>*Dipartimento di Fisica, Università di Perugia, I-06123 Perugia, Italy*  
<sup>53a</sup>*INFN Sezione di Pisa, I-56127 Pisa, Italy*  
<sup>53b</sup>*Dipartimento di Fisica, Università di Pisa, I-56127 Pisa, Italy*  
<sup>53c</sup>*Scuola Normale Superiore di Pisa, I-56127 Pisa, Italy*

- <sup>54</sup>*Princeton University, Princeton, New Jersey 08544, USA*  
<sup>55a</sup>*INFN Sezione di Roma, I-00185 Roma, Italy*  
<sup>55b</sup>*Dipartimento di Fisica, Università di Roma La Sapienza, I-00185 Roma, Italy*  
<sup>56</sup>*Universität Rostock, D-18051 Rostock, Germany*  
<sup>57</sup>*Rutherford Appleton Laboratory, Chilton, Didcot, Oxon, OX11 0QX, United Kingdom*  
<sup>58</sup>*CEA, Irfu, SPP, Centre de Saclay, F-91191 Gif-sur-Yvette, France*  
<sup>59</sup>*SLAC National Accelerator Laboratory, Stanford, California 94309 USA*  
<sup>60</sup>*University of South Carolina, Columbia, South Carolina 29208, USA*  
<sup>61</sup>*Southern Methodist University, Dallas, Texas 75275, USA*  
<sup>62</sup>*Stanford University, Stanford, California 94305-4060, USA*  
<sup>63</sup>*State University of New York, Albany, New York 12222, USA*  
<sup>64</sup>*Tel Aviv University, School of Physics and Astronomy, Tel Aviv, 69978, Israel*  
<sup>65</sup>*University of Tennessee, Knoxville, Tennessee 37996, USA*  
<sup>66</sup>*University of Texas at Austin, Austin, Texas 78712, USA*  
<sup>67</sup>*University of Texas at Dallas, Richardson, Texas 75083, USA*  
<sup>68a</sup>*INFN Sezione di Torino, I-10125 Torino, Italy*  
<sup>68b</sup>*Dipartimento di Fisica, Università di Torino, I-10125 Torino, Italy*  
<sup>69a</sup>*INFN Sezione di Trieste, I-34127 Trieste, Italy*  
<sup>69b</sup>*Dipartimento di Fisica, Università di Trieste, I-34127 Trieste, Italy*  
<sup>70</sup>*IFIC, Universitat de Valencia-CSIC, E-46071 Valencia, Spain*  
<sup>71</sup>*University of Victoria, Victoria, British Columbia, Canada V8W 3P6*  
<sup>72</sup>*Department of Physics, University of Warwick, Coventry CV4 7AL, United Kingdom*  
<sup>73</sup>*University of Wisconsin, Madison, Wisconsin 53706, USA*  
(Received 16 October 2014; published 11 February 2015)

We report the observation of the baryonic decay  $\bar{B}^0 \rightarrow \Lambda_c^+ \bar{p} K^- K^+$  using a data sample of  $471 \times 10^6 B\bar{B}$  pairs produced in  $e^+e^-$  annihilations at  $\sqrt{s} = 10.58$  GeV. This data sample was recorded with the BABAR detector at the PEP-II storage ring at SLAC. We find  $\mathcal{B}(\bar{B}^0 \rightarrow \Lambda_c^+ \bar{p} K^- K^+) = (2.5 \pm 0.4_{(\text{stat})} \pm 0.2_{(\text{syst})} \pm 0.6_{\mathcal{B}(\Lambda_c^+)}) \times 10^{-5}$ , where the uncertainties are statistical, systematic, and due to the uncertainty of the  $\Lambda_c^+ \rightarrow p K^- \pi^+$  branching fraction, respectively. The result has a significance corresponding to 5.0 standard deviations, including all uncertainties. For the resonant decay  $\bar{B}^0 \rightarrow \Lambda_c^+ \bar{p} \phi$ , we determine the upper limit  $\mathcal{B}(\bar{B}^0 \rightarrow \Lambda_c^+ \bar{p} \phi) < 1.2 \times 10^{-5}$  at 90% confidence level.

DOI: 10.1103/PhysRevD.91.031102

PACS numbers: 13.25.Hw, 13.60.Rj, 14.20.Lq

About 7% of all  $B$  mesons decay into final states with baryons [1]. Measurements of the branching fractions for baryonic  $B$  decays and studies of the decay dynamics, e.g., the fraction of resonant subchannels or the possible enhancement in the production rate at the baryon-

antibaryon threshold seen in some reactions [2,3], can provide detailed information that can be used to test phenomenological models [4–6]. Studying baryonic  $B$  decays can also allow a better understanding of the mechanism of these decays and, more generally, of the baryon production process.

In this paper we present a measurement of the branching fraction for the decay  $\bar{B}^0 \rightarrow \Lambda_c^+ \bar{p} K^- K^+$ . Throughout this paper, all decay modes include the charge conjugate process. No experimental results are currently available for this decay mode. However, the related decay  $\bar{B}^0 \rightarrow \Lambda_c^+ \bar{p} \pi^- \pi^+$  has been observed with a branching fraction  $\mathcal{B}(\bar{B}^0 \rightarrow \Lambda_c^+ \bar{p} \pi^- \pi^+) = (1.17 \pm 0.23) \times 10^{-3}$  [1]. The main difference between the decay presented here and  $\bar{B}^0 \rightarrow \Lambda_c^+ \bar{p} \pi^- \pi^+$  is that there are fewer kinematically accessible resonant subchannels for  $\bar{B}^0 \rightarrow \Lambda_c^+ \bar{p} K^- K^+$ . The heavier mass of the  $s$  quark suggests a suppression factor of about 1/3 [7], which is consistent with the observed suppression of  $\bar{B}^0 \rightarrow D^0 \Lambda \bar{\Lambda}$  relative to  $\bar{B}^0 \rightarrow D^0 p \bar{p}$  [8]. However, the  $\bar{B}^0 \rightarrow \Lambda_c^+ \bar{p} K^- K^+$  and  $\bar{B}^0 \rightarrow \Lambda_c^+ \bar{p} \pi^- \pi^+$  decay processes are described by different Feynman diagrams, and this simple expectation might not hold.

\*Deceased.

†Now at the University of Tabuk, Tabuk 71491, Saudi Arabia.

‡Also with Università di Perugia, Dipartimento di Fisica, Perugia, Italy.

§Now at Laboratoire de Physique Nucléaire et de Hautes Energies, IN2P3/CNRS, Paris, France.

||Now at the University of Huddersfield, Huddersfield HD1 3DH, UK.

¶Now at University of South Alabama, Mobile, Alabama 36688, USA.

\*\*Also with Università di Sassari, Sassari, Italy.

††Also with INFN Sezione di Roma, Roma, Italy.

‡‡Now at Universidad Técnica Federico Santa María, Valparaíso, Chile 2390123.

The analysis is based on an integrated luminosity of  $429 \text{ fb}^{-1}$  [9] of data collected at a center-of-mass energy equivalent to the  $\Upsilon(4S)$  mass,  $\sqrt{s} = 10.58 \text{ GeV}$ , with the *BABAR* detector at the PEP-II asymmetric-energy  $e^+e^-$  collider at SLAC, corresponding to  $471 \times 10^6 B\bar{B}$  pairs. Trajectories of charged particles are measured with a five-layer double-sided silicon vertex tracker and a 40-layer drift chamber, operating in the 1.5 T magnetic field of a superconducting solenoid. Ionization energy loss measurements in the tracking chambers and information from an internally reflecting ring-imaging detector provide charged-particle identification [10]. The *BABAR* detector is described in detail elsewhere [11,12]. Monte Carlo (MC) simulations of events are used to study background processes and to determine signal efficiencies. The simulations are based on the EVTGEN [13] event generator, with the GEANT4 [14] suite of programs used to describe the detector and its response. The  $\bar{B}^0 \rightarrow \Lambda_c^+ \bar{p} K^- K^+$  and  $\Lambda_c^+ \rightarrow p K^- \pi^+$  final states are generated according to four-body and three-body phase space, respectively.

We reconstruct  $\Lambda_c^+$  baryons in the decay mode  $\Lambda_c^+ \rightarrow p K^- \pi^+$ . For the  $B$  meson reconstruction, we combine the  $\Lambda_c^+$  candidate with identified  $\bar{p}$ ,  $K^-$ , and  $K^+$  candidates and fit the decay tree to a common vertex constraining the  $\Lambda_c^+$  candidate to its nominal mass. We require the  $\chi^2$  probability of the fit to exceed 0.001. To suppress combinatorial background, we require the  $\Lambda_c^+$  candidate mass to lie within approximately two standard deviations ( $\pm 10 \text{ MeV}/c^2$ ) in the expected resolution from the nominal  $\Lambda_c^+$  mass.

We determine the number of signal candidates with a two-dimensional unbinned extended maximum likelihood fit to the  $B$  meson candidate invariant mass,  $m_B$ , and the energy-substituted mass,  $m_{\text{ES}}$ , defined as

$$m_{\text{ES}} = \sqrt{\left(\frac{s/2 + \vec{p}_B \cdot \vec{p}_0}{E_0}\right)^2 - \vec{p}_B^2}, \quad (1)$$

where the  $B$  momentum vector,  $\vec{p}_B$ , and the four-momentum vector of the  $e^+e^-$  system,  $(E_0, \vec{p}_0)$ , are measured in the laboratory frame. For correctly reconstructed  $B$  decays,  $m_B$  and  $m_{\text{ES}}$  are centered at the nominal  $B$  mass. The correlation between  $m_B$  and  $m_{\text{ES}}$  in simulated signal (Fig. 1) and background events is approximately zero and not significant. It can be neglected in this analysis. For signal events, the shape of the  $m_{\text{ES}}$  distributions is described by the sum  $f_{2G}$  of two Gaussian functions, as is the  $m_B$  distribution. The means, widths, and relative weights in the four Gaussians are determined using simulated events and are fixed in the final fit. Background from other  $B$  meson decays and continuum events ( $e^+e^- \rightarrow q\bar{q}$ ,  $q = u, d, s, c$ ) is modeled using an ARGUS function [15],  $f_{\text{ARGUS}}$ , for  $m_{\text{ES}}$  and a first-order polynomial,  $f_{\text{poly}}$ , for  $m_B$ .

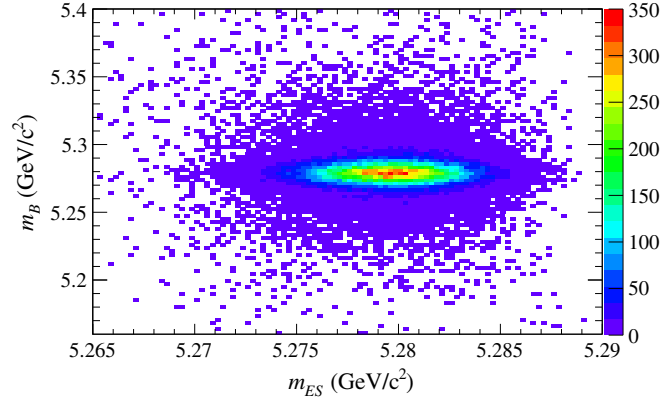


FIG. 1 (color online). The  $m_B$  vs  $m_{\text{ES}}$  distribution for correctly reconstructed simulated signal events.

The fit function is defined as

$$\begin{aligned} f_{\text{fit}} &= N_{\text{sig}} \cdot \mathcal{S}(m_{\text{ES}}, m_B) + N_{\text{bkg}} \cdot \mathcal{B}(m_{\text{ES}}, m_B) \\ &= N_{\text{sig}} \cdot f_{2G}(m_{\text{ES}}) \cdot f_{2G}(m_B) \\ &\quad + N_{\text{bkg}} \cdot f_{\text{ARGUS}}(m_{\text{ES}}) \cdot f_{\text{poly}}(m_B), \end{aligned} \quad (2)$$

where  $N_{\text{sig}}$  and  $N_{\text{bkg}}$  are the number of signal and background events, respectively, with  $\mathcal{S}$  and  $\mathcal{B}$  the corresponding probability density functions (PDFs). The extended likelihood function is

$$\begin{aligned} L(N_{\text{sig}}, N_{\text{bkg}}) &= \frac{e^{-(N_{\text{sig}} + N_{\text{bkg}})}}{N!} \prod_{i=1}^N [N_{\text{sig}} \mathcal{S}_i(m_{\text{ES}i}, m_{Bi}) \\ &\quad + N_{\text{bkg}} \mathcal{B}_i(m_{\text{ES}i}, m_{Bi})], \end{aligned} \quad (3)$$

where  $i$  denotes the  $i$ th candidate and  $N$  is the total number of events in the fit region. The fit region is defined by the intervals  $5.2 \text{ GeV}/c^2 < m_B < 5.55 \text{ GeV}/c^2$  and  $5.2 \text{ GeV}/c^2 < m_{\text{ES}} < 5.3 \text{ GeV}/c^2$ .

Figure 2 shows the one-dimensional projections of the fit results onto the  $m_{\text{ES}}$  and  $m_B$  axes in comparison with the data. Clear signal peaks at the  $B$  meson mass are visible. We find  $N_{\text{sig}} = 66 \pm 12$ , where the uncertainty is statistical only. The statistical significance  $S$  of the signal is determined from the ratio of the likelihood values for the best-fit signal hypothesis,  $L_{\text{sig}}$ , and the best fit with no signal included,  $L_0$ ,  $S = \sqrt{-2 \ln(L_0/L_{\text{sig}})}$ , corresponding to 5.4 standard deviations.

The efficiency to reconstruct signal events depends on the baryon-antibaryon invariant mass. Therefore, to determine the  $\bar{B}^0 \rightarrow \Lambda_c^+ \bar{p} K^- K^+$  branching fraction, we divide the data into two regions. Region I is defined as  $3.225 \text{ GeV}/c^2 < m_{\Lambda_c^+ \bar{p}} \leq 3.475 \text{ GeV}/c^2$ , and region II is defined as  $3.475 \text{ GeV}/c^2 < m_{\Lambda_c^+ \bar{p}} \leq 4.225 \text{ GeV}/c^2$ . The results are shown in Table I. To determine an upper limit on the branching fraction for the decay  $\bar{B}^0 \rightarrow \Lambda_c^+ \bar{p} \phi$ , we do not



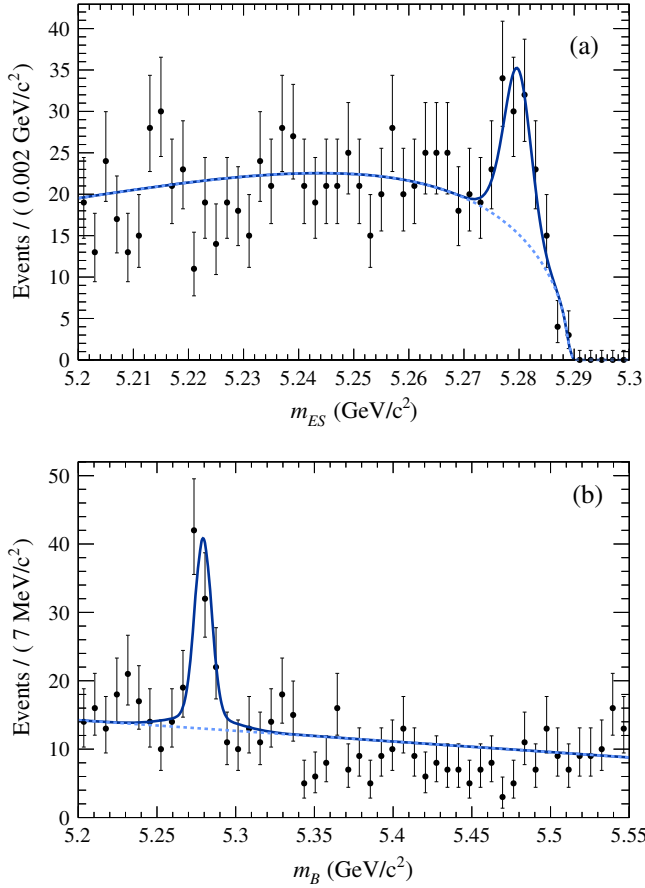


FIG. 2 (color online). Data (points with statistical uncertainties) and projections of the maximum likelihood fit (solid curves) for  $\bar{B}^0 \rightarrow \Lambda_c^+ \bar{p} K^- K^+$  candidates. The dashed curves show the projections of the PDF for background events. (a) Results for  $m_{ES}$ , with the requirement  $5.26 \text{ GeV}/c^2 \leq m_B \leq 5.30 \text{ GeV}/c^2$ . (b) Results for  $m_B$ , with the requirement  $5.275 \text{ GeV}/c^2 \leq m_{ES} \leq 5.285 \text{ GeV}/c^2$ .

divide the events into regions of  $m_{\Lambda_c^+ \bar{p}}$ . Instead we use only events in the  $\phi$  signal region, which we denote as region III, defined by  $1.005 \text{ GeV}/c^2 < m_{KK} < 1.034 \text{ GeV}/c^2$ .

We consider systematic uncertainties associated with the initial number of  $B\bar{B}$  pairs, the tracking efficiency, the particle identification efficiency, the limited number of MC events, the description of the background, and the description of the signal (Table II).

TABLE I. Number of observed signal events,  $N_{\text{sig}}$ , and signal efficiency,  $\epsilon$ , for  $\bar{B}^0 \rightarrow \Lambda_c^+ \bar{p} K^- K^+$  decays. The regions are defined by the following invariant mass ranges—I:  $3.225 \text{ GeV}/c^2 < m_{\Lambda_c^+ \bar{p}} \leq 3.475 \text{ GeV}/c^2$ , II:  $3.475 \text{ GeV}/c^2 < m_{\Lambda_c^+ \bar{p}} \leq 4.225 \text{ GeV}/c^2$ .

Region	$N_{\text{sig}}$	$\epsilon$
I	$37.7 \pm 8.0$	$(10.93 \pm 0.08)\%$
II	$28.2 \pm 8.4$	$(11.47 \pm 0.07)\%$

TABLE II. Summary of the systematic uncertainties for  $\bar{B}^0 \rightarrow \Lambda_c^+ \bar{p} K^- K^+$ .

Source	Relative uncertainty
Multiplicative uncertainties:	
$B\bar{B}$ counting	0.6%
Track reconstruction	1.3%
Charged particle ID	5.6%
MC sample size	0.4%
Additive uncertainties:	
Background description	7.0%
Signal description	3.1%
Total	9.6%

The uncertainty for the number of  $B\bar{B}$  pairs is 0.6% [9]. We determine the systematic uncertainty for the charged-particle reconstruction to be 1.3% and for the charged-particle identification (ID) to be 5.6%. The uncertainty for the charged-particle identification is evaluated by adding the uncertainty of the identification for each particle in quadrature. For the kaon the uncertainty is 5.6%, for the proton it is 0.7%, and for the pion it is 0.2%. The information on the detector-related uncertainties is described in Ref. [12]. The statistical uncertainty associated with the MC sample is 0.4%. The systematic uncertainties arising from the fit procedure are determined by changing the background description for  $m_B$  from a first-order polynomial to a second-order polynomial and by changing the fit ranges in  $m_{ES}$  and  $m_B$  while using a first-order polynomial for  $m_B$  (7.0%). Changing the signal description for  $m_B$  and  $m_{ES}$  from a sum of two Gaussian functions with fixed shape parameters to a single Gaussian function of which the parameters are determined in the maximum likelihood fit leads to an uncertainty of 3.1%. The total systematic uncertainty is 9.6%, obtained by adding all contributions in quadrature.

The 26% uncertainty of the  $\Lambda_c^+$  branching fraction is listed as a third uncertainty, separate from the statistical and systematic components. To be consistent with prior branching fraction measurements of baryonic  $B$  decays, we use the current value for  $\mathcal{B}(\Lambda_c^+ \rightarrow p K^- \pi^+)$  [1] and do not incorporate the recent measurement by Belle [16].

Only additive systematic uncertainties, i.e., uncertainties influencing the signal and background yields differently, affect the significance of the signal. The significance of the  $\bar{B}^0 \rightarrow \Lambda_c^+ \bar{p} K^- K^+$  signal taking into account the additive systematic uncertainties is 5.0 standard deviations.

To determine the branching fraction, we use the following relation:

$$\mathcal{B}(\bar{B}^0 \rightarrow \Lambda_c^+ \bar{p} K^- K^+) = \frac{1}{\mathcal{B}(\Lambda_c^+ \rightarrow p K^- \pi^+)} \cdot \frac{1}{N_B} \cdot \left( \frac{N_{\text{sigI}}}{\epsilon_I} + \frac{N_{\text{sigII}}}{\epsilon_{\text{II}}} \right). \quad (4)$$

Here,  $N_B = (471 \pm 3) \times 10^6$  is the initial number of  $B\bar{B}$  events [9]. We assume equal production of  $B^0\bar{B}^0$  and  $B^+B^-$  pairs. The  $\Lambda_c^+$  branching fraction is  $\mathcal{B}(\Lambda_c^+ \rightarrow pK^-\pi^+) = (5.0 \pm 1.3)\%$  [1], and  $N_{\text{sigI}}$ ,  $N_{\text{sigII}}$ , and  $\epsilon_I$ ,  $\epsilon_{II}$  are the numbers of signal events and the efficiencies in the two regions of the baryon-antibaryon invariant mass. We obtain

$$\begin{aligned} \mathcal{B}(\bar{B}^0 \rightarrow \Lambda_c^+ \bar{p} K^- K^+) \\ = (2.5 \pm 0.4_{(\text{stat})} \pm 0.2_{(\text{syst})} \pm 0.6_{(\Lambda_c^+)}) \times 10^{-5}. \end{aligned} \quad (5)$$

Eliminating the uncertainty of the  $\Lambda_c^+$  branching fraction, the result is

$$\begin{aligned} \mathcal{B}(\bar{B}^0 \rightarrow \Lambda_c^+ \bar{p} K^- K^+) = (2.5 \pm 0.4_{(\text{stat})} \pm 0.2_{(\text{syst})}) \times 10^{-5} \\ \times \frac{0.050}{\mathcal{B}(\Lambda_c^+ \rightarrow pK^-\pi^+)}. \end{aligned} \quad (6)$$

This result is a factor of 47 smaller than the  $\bar{B}^0 \rightarrow \Lambda_c^+ \bar{p} \pi^- \pi^+$  branching fraction.

All Feynman diagram contributions for  $\bar{B}^0 \rightarrow \Lambda_c^+ \bar{p} K^- K^+$  lead to Feynman diagram contributions for  $\bar{B}^0 \rightarrow \Lambda_c^+ \bar{p} \pi^- \pi^+$  through replacement of the  $s\bar{s}$  pair in the final state with a  $d\bar{d}$  pair. The expectation from hadronization models for these common processes is that the  $\bar{B}^0 \rightarrow \Lambda_c^+ \bar{p} \pi^- \pi^+$  and  $\bar{B}^0 \rightarrow \Lambda_c^+ \bar{p} K^- K^+$  branching fractions should differ by a factor of 3. The expected  $\bar{B}^0 \rightarrow \Lambda_c^+ \bar{p} \pi^- \pi^+$  branching fraction arising from these common processes is about  $7.5 \times 10^{-5}$ , representing only 6.4% of the observed  $\bar{B}^0 \rightarrow \Lambda_c^+ \bar{p} \pi^- \pi^+$  branching fraction [1]. The remaining contributions arise from other Feynman diagrams, notably diagrams with external  $W$  boson emission (operator product expansion operator 1 [17]), which are not allowed for  $\bar{B}^0 \rightarrow \Lambda_c^+ \bar{p} K^- K^+$ . Moreover,  $\bar{B}^0 \rightarrow \Lambda_c^+ \bar{p} \pi^- \pi^+$  decays receive a large contribution from resonant sub-channels. These differences likely explain why we find the  $\bar{B}^0 \rightarrow \Lambda_c^+ \bar{p} K^- K^+$  and  $\bar{B}^0 \rightarrow \Lambda_c^+ \bar{p} \pi^- \pi^+$  branching fractions to differ more than the naive factor of 3.

We perform a fit in intervals of  $m(\Lambda_c^+ \bar{p})$  to determine the dependence of the number of signal events on the baryon-antibaryon invariant mass. The lower limit of the mass range is given by the kinematic threshold for  $\Lambda_c^+ \bar{p}$  production, while the upper limit corresponds to the threshold  $K^- K^+$  mass with the  $K^- K^+$  system at rest in the  $\bar{B}^0$  rest frame. The results are shown in Fig. 3(a). The trend of the data is consistent with a small threshold enhancement, but the result is not statistically significant. The fit results for the intervals I and II in  $m_{\Lambda_c^+ \bar{p}}$  and the detection efficiencies for these regions are shown in Table I.

We also perform fits in intervals of  $m(K^- K^+)$ . As can be seen in Fig. 3(b), the data deviate from the phase space expectation near threshold, in the region of the  $\phi$  meson resonance. The events, in region III, include contributions from  $\bar{B}^0 \rightarrow \Lambda_c^+ \bar{p} K^- K^+$  and  $\bar{B}^0 \rightarrow \Lambda_c^+ \bar{p} \phi$ . The number of

events in region III is used to determine a Bayesian upper limit at 90% confidence level for the decay  $\bar{B}^0 \rightarrow \Lambda_c^+ \bar{p} \phi$  by integrating the likelihood function. This upper limit is estimated to be 17 events. The efficiency for  $\bar{B}^0 \rightarrow \Lambda_c^+ \bar{p} \phi$  decays is  $(12.04 \pm 0.06)\%$ . Using the result  $\mathcal{B}(\phi \rightarrow K^+ K^-) = (48.9 \pm 0.5)\%$  [1], we obtain

$$\mathcal{B}(\bar{B}^0 \rightarrow \Lambda_c^+ \bar{p} \phi) < 1.2 \times 10^{-5}. \quad (7)$$

In summary, we observe the baryonic decay  $\bar{B}^0 \rightarrow \Lambda_c^+ \bar{p} K^- K^+$  with a significance of 5.0 standard deviations including statistical and systematic uncertainties and determine the branching fraction to be  $(2.5 \pm 0.4_{(\text{stat})} \pm 0.2_{(\text{syst})} \pm 0.6_{\mathcal{B}(\Lambda_c^+)}) \times 10^{-5}$ . The uncertainties are statistical, systematic, and due to the uncertainty in the  $\Lambda_c^+ \rightarrow pK^-\pi^+$  branching fraction, respectively. We obtain an upper limit of  $1.2 \times 10^{-5}$  at 90% confidence level for the resonant decay  $\bar{B}^0 \rightarrow \Lambda_c^+ \bar{p} \phi$ .

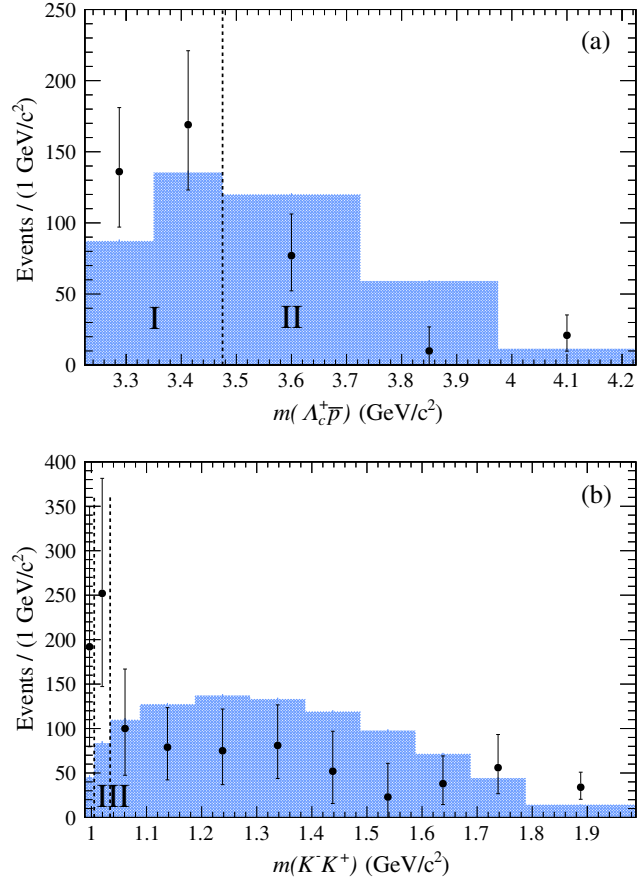


FIG. 3 (color online). (a) Baryon-antibaryon invariant mass signal distribution and (b) kaon-kaon invariant mass signal distribution for data (points with statistical uncertainties) compared to distributions for simulated  $\bar{B}^0 \rightarrow \Lambda_c^+ \bar{p} K^- K^+$  decays generated according to four-body phase space (shaded histogram), scaled to the same number of events as in data. Regions I, II, and III are indicated in the figure and described in the text.

We are grateful for the extraordinary contributions of our PEP-II colleagues in achieving the excellent luminosity and machine conditions that have made this work possible. The success of this project also relies critically on the expertise and dedication of the computing organizations that support *BABAR*. The collaborating institutions wish to thank SLAC for its support and the kind hospitality extended to them. This work is supported by the U.S. Department of Energy and National Science Foundation, the Natural Sciences and Engineering Research Council (Canada), the Commissariat à l’Energie Atomique and Institut National de Physique Nucléaire et de Physique des Particules (France), the

Bundesministerium für Bildung und Forschung and Deutsche Forschungsgemeinschaft (Germany), the Istituto Nazionale di Fisica Nucleare (Italy), the Foundation for Fundamental Research on Matter (Netherlands), the Research Council of Norway, the Ministry of Education and Science of the Russian Federation, Ministerio de Ciencia e Innovación (Spain), and the Science and Technology Facilities Council (United Kingdom). Individuals have received support from the Marie-Curie IEF program (European Union), the A.P. Sloan Foundation (USA), and the Binational Science Foundation (USA-Israel).

- 
- [1] J. Beringer *et al.* (Particle Data Group), *Phys. Rev. D* **86**, 010001 (2012) and 2013 partial update for the 2014 edition.
  - [2] P. del Amo Sanchez *et al.* (*BABAR* Collaboration), *Phys. Rev. D* **85**, 092017 (2012).
  - [3] B. Aubert *et al.* (*BABAR* Collaboration), *Phys. Rev. D* **82**, 031102 (2010).
  - [4] D. S. Carlstone, S. P. Rosen, and S. Pakvasa, *Phys. Rev.* **174**, 1877 (1968).
  - [5] J. L. Rosner, *Phys. Rev. D* **68**, 014004 (2003).
  - [6] M. Suzuki, *J. Phys. G* **34**, 283 (2007).
  - [7] B. Andersson, G. Gustafson, G. Ingelman, and T. Sjöstrand, *Phys. Rep.* **97**, 31 (1983).
  - [8] J. P. Lees *et al.* (*BABAR* Collaboration), *Phys. Rev. D* **89**, 112002 (2014).
  - [9] J. P. Lees *et al.* (*BABAR* Collaboration), *Nucl. Instrum. Methods Phys. Res., Sect. A* **726**, 203 (2013).
  - [10] B. Aubert *et al.* (*BABAR* Collaboration), *Phys. Rev. Lett.* **99**, 021603 (2007).
  - [11] B. Aubert *et al.* (*BABAR* Collaboration), *Nucl. Instrum. Methods Phys. Res., Sect. A* **479**, 1 (2002).
  - [12] B. Aubert *et al.* (*BABAR* Collaboration), *Nucl. Instrum. Methods Phys. Res., Sect. A* **729**, 615 (2013).
  - [13] D. J. Lange, *Nucl. Instrum. Methods Phys. Res., Sect. A* **462**, 152 (2001).
  - [14] S. Agostinelli *et al.* (Geant4 Collaboration), *Nucl. Instrum. Methods Phys. Res., Sect. A* **506**, 250 (2003).
  - [15] H. Albrecht *et al.* (ARGUS Collaboration), *Phys. Lett. B* **241**, 278 (1990).
  - [16] A. Zupanc *et al.* (Belle Collaboration), *Phys. Rev. Lett.* **113**, 042002 (2014).
  - [17] K. G. Wilson, *Phys. Rev.* **179**, 1499 (1969).